HousingOmbudsman Service

LANDLORD PERFORMANCE REPORT

2023/2024

Habinteg Housing Association Limited

LANDLORD PERFORMANCE

April 2023 - March 2024

DATA REFRESHED: July 2024

Landlord: Habinteg Housing Association Limited

Landlord Homes: 3,318 Landlord Type: Housing Association

PERFORMANCE AT A GLANCE



Determinations

7



9



Findings

12



CHFOs

0



Maladministration Findings

7



Compensation

£1,560



Orders Made

15



Maladministration Rate

64%

PERFORMANCE 2022-2023



Determinations

10



Orders Made

9



Compensation

£1,975



Maladministration Rate

33%

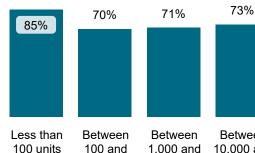
Maladministration Rate Comparison | Cases determined between April 2023 - March 2024

73%

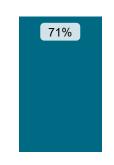
NATIONAL MALADMINISTRATION RATE: 73%

The landlord performed <u>similarly</u> when compared to similar landlords by size and type.

National Mal Rate by Landlord Size: Table 1.1 by Landlord Type: Table 1.2








Housing Association



Local Authority / ALMO or TMO



Other

Housing Ombudsman Service

LANDLORD PERFORMANCE

DATA REFRESHED: July 2024

Habinteg Housing Association Limited

Findings Comparison | Cases determined between April 2023 - March 2024

National Performance by Landlord Size: Table 2.1

Outcome	Less than 100 units	Between 100 and 1,000 units	Between 1,000 and 10,000 units	Between 10,000 and 50,000 units	More than 50,000 units	Total
Severe Maladministration	14%	6%	4%	8%	7%	7%
Maladministration	35%	37%	41%	42%	43%	42%
Service failure	18%	19%	20%	18%	19%	19%
Mediation	0%	0%	1%	1%	1%	1%
Redress	0%	5%	7%	8%	12%	9%
No maladministration	12%	21%	20%	15%	12%	15%
Outside Jurisdiction	22%	11%	8%	7%	5%	7%
Withdrawn	0%	0%	0%	0%	0%	0%

Habinteg Housing Association Limited						
Outcome	% Findings					
Severe Maladministration	0%					
Maladministration	33%					
Service failure	25%					
Mediation	0%					
Redress	8%					
No maladministration	25%					
Outside Jurisdiction	8%					
Withdrawn	0%					

National Performance by Landlord Type: Table 2.2

Outcome	Housing Association	Local Authority / ALMO or TMO	Other	Total
Severe Maladministration	6%	9%	6%	7%
Maladministration	41%	45%	36%	42%
Service failure	19%	18%	21%	19%
Mediation	1%	1%	0%	1%
Redress	12%	4%	5%	9%
No maladministration	15%	15%	21%	15%
Outside Jurisdiction	6%	9%	11%	7%
Withdrawn	0%	0%	0%	0%

Outcome	% Findings
Severe Maladministration	0%
Maladministration	33%
Service failure	25%
Mediation	0%
Redress	8%
No maladministration	25%
Outside Jurisdiction	8%
Withdrawn	0%

Landlord Findings by Category | Cases determined between April 2023 - March 2024 Table 2.3

Category	Severe Maladministration	Maladministration	Service failure	Mediation	Redress	No maladministration	Outside Jurisdiction	Withdrawn	Total ▼
Anti-Social Behaviour	0	2	0	0	1	2	0	0	5
Complaints Handling	0	1	2	0	0	1	0	0	4
Estate Management	0	1	0	0	0	0	0	0	1
Property Condition	0	0	1	0	0	0	0	0	1
Staff	0	0	0	0	0	0	1	0	1
Total	0	4	3	0	1	3	1	0	12

Page 2 Housing Ombudsman

Housing Ombudsman Service

LANDLORD PERFORMANCE

DATA REFRESHED: July 2024

Habinteg Housing Association Limited

Findings by Category Comparison | Cases determined between April 2023 - March 2024

Category	# Landlord Findings	% Landlord Maladministration	% National Maladministration
Anti-Social Behaviour	5	40%	68%
Complaints Handling	4	75%	84%
Estate Management	1	100%	60%
Property Condition	1	100%	73%

National Maladministration Rate by Landlord Size: Table 3.2

Category	Less than 100 units	Between 100 and 1,000 units	Between 1,000 and 10,000 units	Between 10,000 and 50,000 units	More than 50,000 units	% Landlord Maladministration
Anti-Social Behaviour	71%	61%	60%	67%	75%	40%
Complaints Handling	100%	87%	87%	86%	81%	75%
Estate Management	50%	67%	66%	58%	59%	100%
Property Condition	75%	63%	72%	74%	74%	100%

National Maladministration Rate by Landlord Type: Table 3.3

Category	Housing Association	Local Authority / ALMO or TMO	Other	% Landlord Maladministration
Anti-Social Behaviour	68%	69%	67%	40%
Complaints Handling	81%	91%	91%	75%
Estate Management	59%	65%	38%	100%
Property Condition	72%	77%	59%	100%

Findings by Sub-Category | Cases Determined between April 2023 - March 2024 Table 3.4

Highlighted Service Delivery Sub-Categories only:

Sub-Category	Severe Maladministration	Maladministration	Service failure	Mediation	Redress	No maladministration	Outside Jurisdiction	Withdrawn	Total ▼
Noise	0	1	0	0	0	0	0	0	1
Staff conduct	0	0	0	0	0	0	1	0	1
Total	0	1	0	0	0	0	1	0	2

Page 3 Housing Ombudsman

LANDLORD PERFORMANCE

Habinteg Housing Association Limited

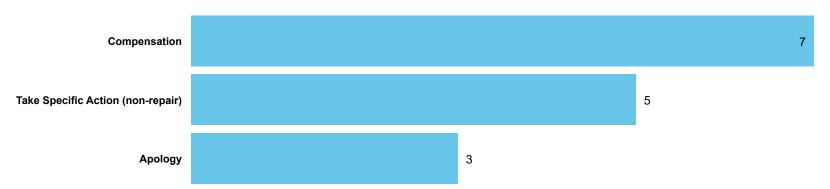
DATA REFRESHED: July 2024



Orders Made by Type | Orders on cases determined between April 2023 - March 2024

discrimination)

able 4.



Order Compliance | Order target dates between April 2023 - March 2024 Table 4.2

Order	Within 3	3 Months			
Complete?	Count	%			
Complied	15	100%			
Total	15	100%			

Compensation Ordered | Cases Determined between April 2023 - March 2024

Table 5 1



