HousingOmbudsman Service

LANDLORD PERFORMANCE REPORT

2023/2024

Fairhazel Co-operative Limited

LANDLORD PERFORMANCE

April 2023 - March 2024

DATA REFRESHED: July 2024

Fairhazel Co-operative Limited Landlord:

Landlord Type: 158 **Landlord Homes:** Other

PERFORMANCE AT A GLANCE



Determinations





Findings





Maladministration Findings



Compensation

£1,400





Rate

100%

PERFORMANCE 2022-2023



Determinations



Orders Made



Compensation



Rate

when

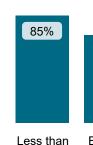
Not Applicable

Maladministration Rate Comparison | Cases determined between April 2023 - March 2024

NATIONAL MALADMINISTRATION RATE: 73%

The landlord performed <u>poorly</u> compared to similar landlords by size and type.

National Mal Rate by Landlord Size: Table 1.1 by Landlord Type: Table 1.2



Less than 100 units 1.000 units




71% Between 1,000 and

10.000

units



units



73%



Housing Association



Local Authority / ALMO or TMO



Other

Housing Ombudsman Service

LANDLORD PERFORMANCE

DATA REFRESHED: July 2024

Fairhazel Co-operative Limited

Findings Comparison | Cases determined between April 2023 - March 2024

National Performance by Landlord Size: Table 2.1

Outcome	Less than 100 units	Between 100 and 1,000 units	Between 1,000 and 10,000 units	Between 10,000 and 50,000 units	More than 50,000 units	Total
Severe Maladministration	14%	6%	4%	8%	7%	7%
Maladministration	35%	37%	41%	42%	43%	42%
Service failure	18%	19%	20%	18%	19%	19%
Mediation	0%	0%	1%	1%	1%	1%
Redress	0%	5%	7%	8%	12%	9%
No maladministration	12%	21%	20%	15%	12%	15%
Outside Jurisdiction	22%	11%	8%	7%	5%	7%
Withdrawn	0%	0%	0%	0%	0%	0%

Fairhazel Co-operative Limited				
Outcome	% Findings			
Severe Maladministration	0%			
Maladministration	67%			
Service failure	33%			
Mediation	0%			
Redress	0%			
No maladministration	0%			
Outside Jurisdiction	0%			
Withdrawn	0%			

National Performance by Landlord Type: Table 2.2

Outcome	Housing Association	Local Authority / ALMO or TMO	Other	Total
Severe Maladministration	6%	9%	6%	7%
Maladministration	41%	45%	36%	42%
Service failure	19%	18%	21%	19%
Mediation	1%	1%	0%	1%
Redress	12%	4%	5%	9%
No maladministration	15%	15%	21%	15%
Outside Jurisdiction	6%	9%	11%	7%
Withdrawn	0%	0%	0%	0%

Outcome	% Findings
Severe Maladministration	0%
Maladministration	67%
Service failure	33%
Mediation	0%
Redress	0%
No maladministration	0%
Outside Jurisdiction	0%
Withdrawn	0%

Landlord Findings by Category | Cases determined between April 2023 - March 2024 Table 2.3

Category	Severe Maladministration	Maladministration	Service failure	Mediation	Redress	No maladministration	Outside Jurisdiction	Withdrawn	Total ▼
Complaints Handling	0	2	0	0	0	0	0	0	2
Occupancy Rights	0	1	1	0	0	0	0	0	2
Anti-Social Behaviour	0	1	0	0	0	0	0	0	1
Moving to a Property	0	0	1	0	0	0	0	0	1
Total	0	4	2	0	0	0	0	0	6

Page 2 Housing Ombudsman

Housing Ombudsman Service

LANDLORD PERFORMANCE

DATA REFRESHED: July 2024

Fairhazel Co-operative Limited

Findings by Category Comparison | Cases determined between April 2023 - March 2024

Category	# Landlord Findings	% Landlord Maladministration	% National Maladministration
Complaints Handling	2	100%	84%
Occupancy Rights	2	100%	50%
Anti-Social Behaviour	1	100%	68%
Moving to a Property	1	100%	54%

National Maladministration Rate by Landlord Size: Table 3.2

Category	Less than 100 units	Between 100 and 1,000 units	Between 1,000 and 10,000 units	Between 10,000 and 50,000 units	More than 50,000 units	% Landlord Maladministration
Anti-Social Behaviour	71%	61%	60%	67%	75%	100%
Complaints Handling	100%	87%	87%	86%	81%	100%
Moving to a Property	100%	25%	49%	51%	58%	100%
Occupancy Rights	100%	67%	37%	49%	58%	100%

National Maladministration Rate by Landlord Type: Table 3.3

Category	Housing Association	Local Authority / ALMO or TMO	Other	% Landlord Maladministration
Anti-Social Behaviour	68%	69%	67%	100%
Complaints Handling	81%	91%	91%	100%
Moving to a Property	52%	59%	80%	100%
Occupancy Rights	48%	51%	83%	100%

Findings by Sub-Category | Cases Determined between April 2023 - March 2024 Table 3.4

Highlighted Service Delivery Sub-Categories only:

Sub-Category	Total ▼
Total	0

Page 3


LANDLORD PERFORMANCE

DATA REFRESHED: July 2024

Fairhazel Co-operative Limited



Orders Made by Type | Orders on cases determined between April 2023 - March 2024 Table 4.1



Order Compliance | Order target dates between April 2023 - March 2024 Table 4.2

Order	Within 3	n 3 Months		
Complete?	Count	%		
Complied	11	100%		
Total	11	100%		

Compensation Ordered | Cases Determined between April 2023 - March 2024

